


DATA SHEET

ELECTROSTATIC DISCHARGE PROTECTION DEVICES INDUSTRIAL / CONSUMER UDT14A05L03

RoHS compliant & Halogen free





Electrostatic Discharged Protection Devices (ESD) Data Sheet

Description

UDT14A05L03 is surge rated diode arrays designed to protect high speed data interfaces. It has been specifically designed to protect sensitive components which is connected to data and transmission lines from overvoltage caused by electrostatic discharge (ESD), electrical fast transients (EFT), and lightning.

The unique design of the device incorporates one surge rated, and two data lines. Low capacitance steering diodes and a TVS diode in a single package. The low capacitance array configuration allows the user to protect two high speed data or transmission lines.

The two inductance construction minimizes voltage overshoot during high current surges.



Contact: ±30kV Air: ±30kV



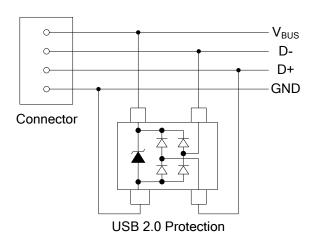
Features

- IEC61000-4-2 ESD 30KV Air, 30KV contact compliance
- SOT-143 surface mount package
- Protects two high-speed data lines and one power line
- Array of surge rated, low capacitance diodes
- Working voltage: 5V
- Low leakage current
- Low clamping voltage
- Solid-state silicon avalanche technology
- RoHS compliant
- Solder reflow temperature: Pure Tin-Sn, 260~270 ℃
- Flammability rating UL 94V-0
- Meets MSL level 1, per J-STD-020
- Marking: B T05

3 2 Pin Configuration

Applications

- USB power and data line protection
- Ethernet 10BaseT
- Video line protection
- I²C bus protection
- WAN/LAN equipment
- ISDN S/T interface
- Microcontroller input protection
- Portable electronics



Maximum Ratings

Rating	Symbol	Value	Unit	
ESD voltage (Contact discharge)	V	±30	137	
ESD voltage (Air discharge)	V _{ESD}	±30	kV	
Storage & operating temperature range	T _{STG} ,T _J	-55~+150	$^{\circ}$	

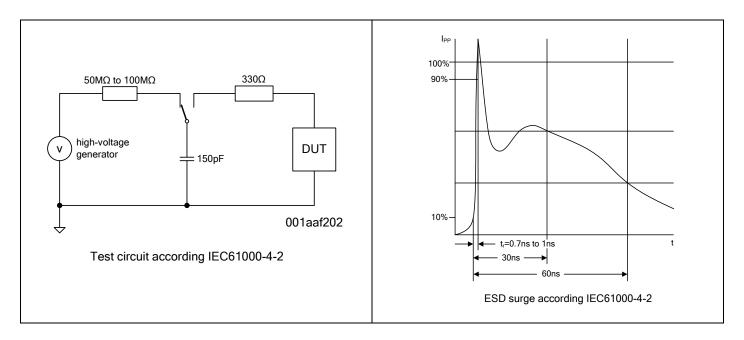
Electrical Characteristics (TJ=25℃)

Parameter	Symbol	Condition	Min.	Тур.	Max.	Unit
Reverse stand-off voltage	V_{RWM}				5	V
Reverse breakdown voltage	V_{BR}	I _{BR} =1mA	6			V
Reverse leakage current	I _R	V _R =5V			5	μΑ
Clamping voltage (tp=8/20µs)	V _C	I _{PP} =1A			9.8	V
Clamping voltage (tp=8/20µs)	V _C	I _{PP} =12A			25	V
Peak pulse current (tp=8/20µs)	I _{PP}				12	Α
Off state junction capacitance	СJ	0Vdc,f=1MHz Between I/O pins and GND		1.5	3	pF

ESD Protection Standards

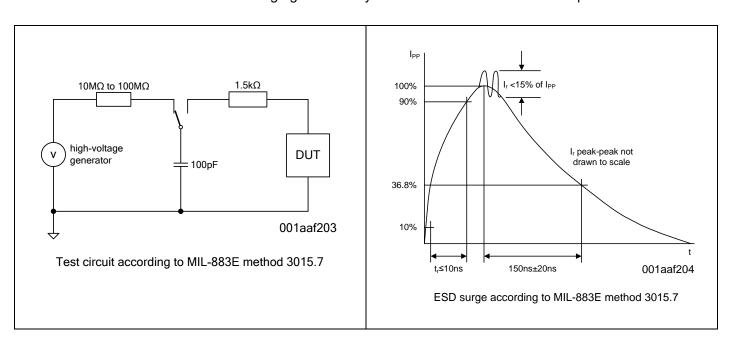
IEC61000-4-2

Interfaces of consumer electronic equipment are widely specified according to the International Electrotechnical Commission standard IEC61000-4-2. This standard is not targeted towards particular devices but towards general equipment, systems and subsystems that may be involved in electrostatic discharge. consists of a 150pF capacitor and a 330Ω series resistor representing the counterpart to the Device Under Test (DUT).

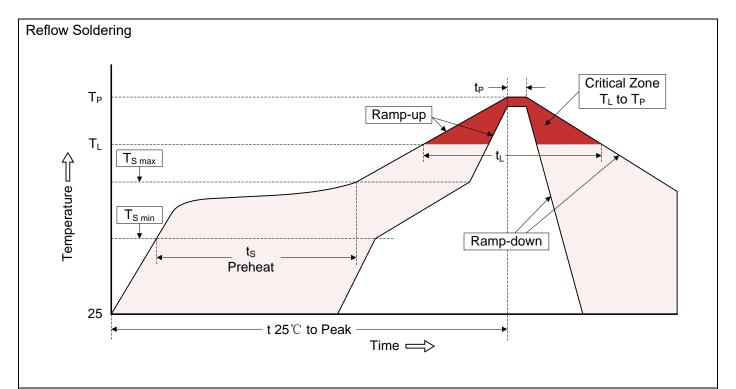


Human Body Model (HBM, MIL-883E method 3015.7)

The HBM standard simulates an ESD surge generated by human contact to electronic components.



Recommended Soldering Conditions

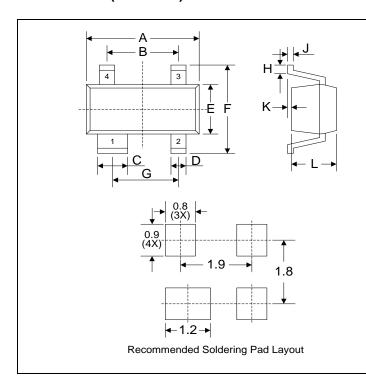


Recommended Conditions

Profile Feature	Pb-Free Assembly
Average ramp-up rate (T _L to T _P)	3°C/second max.
Preheat	
-Temperature Min (T _{S min})	150 ℃
-Temperature Max (T _{S max})	200 ℃
-Time (min to max) (ts)	60-180 seconds
T _{S max} to T _L	
-Ramp-up Rate	3°C/second max.
Time maintained above:	
-Temperature (T _L)	217 ℃
-Time (t _L)	60-150 seconds
Peak Temperature (T _P)	260℃
Time within 5°C of actual Peak Temperature (t _P)	20-40 seconds
Ramp-down Rate	6°C/second max.
Time 25°C to Peak Temperature	8 minutes max.

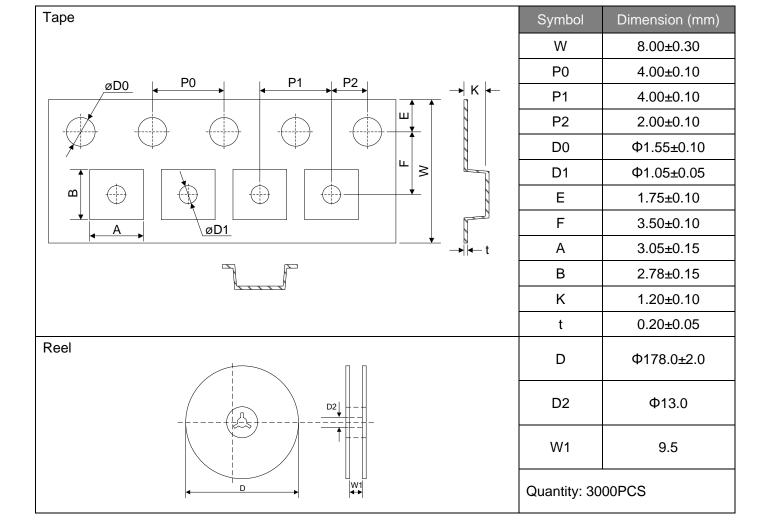
Electrostatic Discharge Protection Devices UDT14A05L03

Dimensions (SOT-143)



	Dimension				
Symbol	Millimeters		Inches		
	Min.	Max.	Min.	Max.	
Α	2.79	3.04	0.110	0.120	
В	1.90		0.075		
С	0.76	0.93	0.030	0.037	
D	0.36	0.50	0.014	0.020	
E	1.19	1.40	0.047	0.055	
F	-	2.50	-	0.098	
G	1.70		0.067		
Н	0.15	-	0.006	-	
J	0.08	0.15	0.003	0.006	
K	-	0.13	-	0.005	
L	-	1.14	-	0.045	

Packaging





Circuit Protection Components

LEGAL DISCLAIMER

YAGEO, its distributors and agents (collectively, "YAGEO"), hereby disclaims any and all liabilities for any errors, inaccuracies or incompleteness contained in any product related information, including but not limited to product specifications, datasheets, pictures and/or graphics. YAGEO may make changes, modifications and/or improvements to product related information at any time and without notice.

YAGEO makes no representation, warranty, and/or guarantee about the fitness of its products for any particular purpose or the continuing production of any of its products. To the maximum extent permitted by law, YAGEO disclaims (i) any and all liability arising out of the application or use of any YAGEO product, (ii) any and all liability, including without limitation special, consequential or incidental damages, and (iii) any and all implied warranties, including warranties of fitness for a particular purpose, non -infringement and merchantability.

YAGEO products are designed for general purpose applications under normal operation and usage conditions. Please contact YAGEO for the applications listed below which require especially high reliability for the prevention of defects which might directly cause damage to the third party's life, body or property: Aerospace equipment (artificial satellite, rocket, etc.), Atomic energy-related equipment, Aviation equipment, Disaster prevention equipment, crime prevention equipment, Electric heating apparatus, burning equipment, Highly public information network equipment, data-processing equipment, Medical devices, Military equipment, Power generation control equipment, Safety equipment, Traffic signal equipment, Transportation equipment and Undersea equipment, or for any other application or use in which the failure of YAGEO products could result in personal injury or death, or serious property damage. Particularly YAGEO Corporation and its affiliates do not recommend the use of commercial or automotive grade products for high reliability applications or manned space flight.

Information provided here is intended to indicate product specifications only. YAGEO reserves all the rights for revising this content without further notification, as long as products are unchanged. Any product change will be announced by PCN.